Fusion Workstation













INTELLIGENTLY DESIGNED

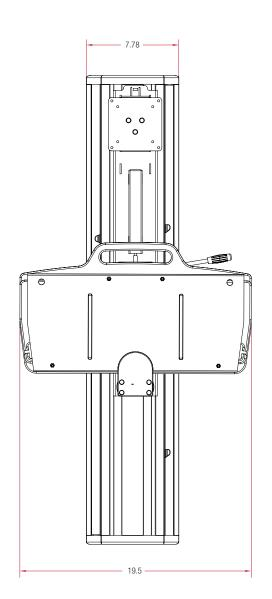
- · Actuator handle, allows for effortless adjustments, optimizing workflow efficiencies while sitting or standing
- OSHPD approved, ensuring installations meet local building codes and infrastructure requirements
- · Auto retracting keyboard mechanism ensures workstation remains in compact storage position when not in use

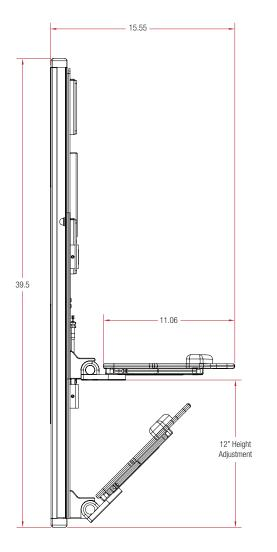
INSTALLS IN MINUTES

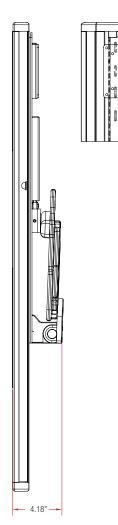
- · Ships pre-assembled resulting in minimal after sale installation costs and reduced "down time" for critical care areas
- Complete mounting hardware is supplied resulting in seamless integration into multiple mounting surfaces
- · Quick connect Vesa adapter allows for single person integrations and portrait to landscape preferences

BUILT FOR LIFE

- Designed for long term dependability, within varying EMR implementations and adaptations, maximizing return on investment
- Maintains high infection control standards with durable anti-microbial agents incorporated into all contact surfaces
- Manufactured of steel, aluminum and high density polyethylene materials supporting high performance long-term usage









Fusion[™] Wallcenter



Fluid Series

Model	LCD Height Adjustment	LCD Max Weight	LCD Rotation	LCD Pivot	LCD Tilt Range	Mounting Standard
FXTMF080-S	12"	7 - 15lbs.	0°	00	00	VESA 75mm/100mm

Notes: 1. Weight = packaged shipping weight per unit. 2. Specifications are subject to change without notice. Shipping Weight: 52 lbs. Box Dimensions: 36 1/4" x 21" x 8 7/8"



2700 Oak Industrial Dr. NE Grand Rapids, MI 49505-6026 USA 1.800.253.1561 | 616.459.3311 Fax: 877.636.3290 www.kv.com Knape & Vogt Waterloo - 501 Manitou Drive, Kitchener Ontario, Canada N2C 1L2 1.866.521.8028 | 1.519.748.5060 Fax 519.748.4783 cs.waterloo@kv.com